

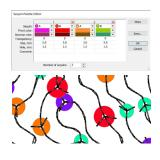
What's New in e4.5



Sequins Advanced Element

Quad Sequins

Supports four-sequin devices for quad sequin machines.



Sandwich Sequin

The fixing stitches only applied after all sequins have been dropped.



Sequin Display

Improvement in creating a reverse sequin color for flip sequin, plus set transparency for semi-transparent sequins.



Sequin Stipple Fill

Automatically create a sequin stipple fill



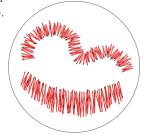
= UP TO 100X FASTER processing large complex designs with many objects, especially large sequin designs

Hand Stitch Element

Create an organic hand stitch effect with randomized spacing and thickness. Apply it to any stitch type.







Maze Fill Element


A double spiral stitch that NEVER crosses or jumps over itself. Automatically fill larger areas with this unique stitch - a huge time-saver!



Reef Photo Stitch Element

This new photo stitch method automatically digitizes a photo into a single color image with stitches that resembles a coral reef (hence its name).

Just like Maze Fill, this stitch never crosses itself or jumps over stitches. Adjust to the resolution of choice.





Beading Element

Support for beading devices, with four main fixing methods available.



CorelDRAW® Graphic Suite 2020 bundled with new purchases. (e4.5.1 is compatible with CorelDRAW 2019 & 2020)




Support for Arabic

EMBROIDERY CONNECT

WiFi Device

Wirelessly manage and transfer embroidery designs to your embroidery machine.







Send directly from EmbroideryStudio

With a single click, send your design directly from EmbroideryStudio to your embroidery machine.



LED notification lights

Vibrant color-coded LED lights provide instant feedback on the status of your EmbroideryConnect device.



Simple and easy to use

As simple as plug 'n' play! Connect to your existing WiFi and eliminate complicated network setup and configuration. Once complete, simply plug into your USB supported embroidery machine.



Right design, every time

Together with EmbroideryHub, you can ensure the correct design is loaded to the correct machine, eliminating costly errors and incorrect design selection.



Barcode scanner ready

Connect a barcode scanner directly to your EmbroideryConnect device and pull designs from the all-new EmbroideryHub Queue.



Safe and secure

Designs are encrypted during transfer and will automatically be deleted from the device when disconnected from your embroidery machine, protecting your designs.



Introducing EmbroideryHub

e4.5 includes a new software component called EmbroideryHub. It is a management console to set-up and manage your EmbroideryConnect devices. EmbroideryHub is standard and free in all levels of EmbroideryStudio e4.5.